

## Stitch'n Times

May 2012 • Vol. 37 • No. 5

## President's Message

As I write this the sun is shining, birds are splashing in the bird baths and the temperature is climbing to 80+ degrees. Can we safely say that "springtime is here"? I'm not sorry to see the last of our much needed rain but happily all those storms created a *perfect storm* in my sewing room.

With so many rainy days spent sewing I suddenly found my projects were being finished. Even my UFO is ready for binding. What a good feeling.



Now for the pleasure of beginning new projects . . . hmmm . . . maybe hand-work suitable for the front porch on lovely evenings.

Congratulations to our winner of the 2011-2012 opportunity quilt. Our beautiful *In the Morning Light* was won by the lucky Sara Cooper. Don't miss our May 3rd Quiltathon meeting. Along with helping with community quilts, the 2012 - 2013 opportunity quilt will be unveiled. Prepare to be wowed by the spectacular *Santa Rosa Beauty* and meet some of the quilters who made it possible.

Enjoy the sunshine and remember to do what you love and love what you do.

Happy Sewing,



## Programs & Workshops

### RAMI KIM

PROGRAM MAY 17, 2012 ~ "TWO BY TWO" WORKSHOP MAY 18, 2012 ~ "FREE MOTION EMBROIDERY"

The Program this May features Rami Kim with her trunk show Two by Two. This show is Rami's new, fun way to show her award-winning pieces. When Rami creates an art-to-wear ensemble she makes matching quilts, bags, and dolls with the same designs and techniques. Over the years she developed so many matching pairs that she wishes to share these fun and beautiful sets, and to talk about how to apply the same techniques and designs to different projects as wearable arts, quilts, dolls and bags.



We still have a couple of spaces left in Rami's Workshop, "Free-motion Embroidery." Rami will show you how to make embroidery designs on fabric using thread. Another term for this method is "thread painting." Anyone can do this simple technique; no advanced skills or special machines are necessary.



This class will benefit art quilters as well as traditional quilters who want to improve their own free-motion skills. Not only will you learn how to create your own designs for embellishing your fabric, you will build confidence in your machine quilting.

Part of the workshop will be how to turn your embellished practice cloth into a beautiful handbag. For more details and a supply list visit the Programs/

Workshops page on our website.


Linda Hooper, Linda Ziemer & Barbara Cortelyou

## **Coming in May**

## Joe Cunningham Marilyn Kalinowski

We are going to mix it up a bit for June.

For our Program, Joe Cunningham will be here to entertain and enlighten us with his lecture on "How to Have Fun." He will be sharing his original quilts in this fun and unique trunk show.




Our Workshop will be a little more serious however with Marilyn Kalinowski showing us several methods of hand appliqué. In this hands-on workshop

you will create a personal reference manual filled

with samples of different techniques to use in any appliqué situation.

Marilyn will also be visiting us at our June 7<sup>th</sup> business meeting to talk about her class and to answer any questions you might have. For more details on Marilyn's class check out the Programs and Workshops page of our website.



Linda Hooper, Linda Ziemer & Barbara Cortelyou

A special Thank You to our workshop attendees who arrive early and stay late to help with set-up and clean-up.

Your help makes the job go quickly and we appreciate you!

Linda Z, Linda H. and Barbara

## Sonoma County Fair



The exhibitor guidebooks for the 2012 Sonoma County Fair will be available on May 1st at the Fair Entry Office, all Sonoma County Public Library branches, all area Chambers of Commerce and at our meetings. Turn in your fee and form by June 8th in person or by June 22nd on-line. When you deliver your quilt/s to the Fair you will receive a FREE Fair admission!

#### Pam McVey

## **Technique Sharing Workshops**

At our April 5th TSW, June Moes taught us how to make a neck scarf using the Knifty Knitter loom. This is an easy method that makes this a fast project. About six of us had the loom so we could follow along so I expect to see these neck scarves at Show and Tell. Thank you June!

Jan Westerman demonstrated the tricky technique used to make a pillowcase with a decorative trim and cuff at the April 19th meeting. It was a hands on workshop with members folding and pinning samples that Jan had ready to go. I hope to be receiving many more pillowcases from our members for our troops in Afghanistan. These also make wonderful gifts. Thank you Jan!

Our next TSW will be May 17th as the first meeting in May is dedicated to the Quiltathon. Cathy Rapp will provide directions for making a needle safe; this is handy to take with you for workshops or on a trip to keep your needles and pins in one place. Cathy will show us how to make one but there is no need to bring any supplies as she will demonstrate the steps.

Our first meeting in June will feature Phyllis Gallaway who will give us several methods for making half square triangles. This will be a demonstration so come to see what she has in store.

Please sign up for workshops you wish to attend in the binder in the back of our meeting room on the table below our display of upcoming workshops. These TSWs are open to all members and begin after the meeting, lunch and the boutique drawing around 12:30-12:45.

Kat Stephens, Kay Hartman & Chris Nolen

May 2012 2 www.srqg.org

 $\mathbb{O}$ 

## **Library News**

The following is a list of the books that came into our possession since our last newsletter. For images of the covers and more detailed descriptions of the items, just click on LIBRARY on our website www.santarosaguiltguild.org Linda Hooper has written easy-to-understand directions about how to utilize the library site. To locate her instructions, click on the underlined "here" in the second paragraph at the top of the library page. Let me know if you would like guidance with the site and we'll sit down at the Library's laptop computer after a meeting. A hint: if you are looking for an author, remember to type in the last name first, and if you are searching for a book title, type in the first "important" word leaving the a, an, and the's 'til the end.

Be sure to let me know if you find an item that our library needs!

BASKETS – NEW QUILTS FROM AN OLD FAVOR-ITE a challenge from American Quilters Society (we have the entire series in our library)

SCRAP-O-LATOR QUILTS & MORE by Dianne Springer – piggy bank, lampshades, mailbox, and of course, quilts, etc.

SOMETHING PERTAINING TO GOD – THE PATCHWORK ART OF ROSIE LEE TOMPKINS (from Richmond,CA!) – the style of quilts remind me of Gee's Bend – a donation

LONE STARS – A LEGACY OF TEXAS QUILTS, 1836-1936 – a donation from Dotty Zagar

From the Library of Marty Zeleny:

COLLECTING QUILTS by Patchwork & Quilting magazine

NAÏVE & COUNTRY QUILTS by Craftworld Books

A STAR "4" EVERY SEASON by Lynne Hagmeier and Gayla Shaffstall

HOOK, LINE, AND A HOLE IN ONE – DESIGNS TO MAKE FOR MEN by Four Corners

STARS ACROSS AMERICA – Quilt in a Day by Eleanor Burns

QUICK TRIP QUILTS – Quilt in a Day by Eleanor Burns (Trip Around the World patterns)

Library News continued →

## Welcome New Members!

#### Alice Shick

Please look for these new members and make them feel welcome!

Be A Mentor!

#### **Library News continued**

WACKY RAILS by Rhonda Dieker (traditional rail fences made creatively – controlled or scraps)

DEAR PAM . . . TEACH ME YOUR QUICK QUILT-ING TECHNIQUES by Pam Bono

CREATIVE NAÏVE & COUNTRY QUILTING by Patchwork & Quilting magazine

QUICK-METHOD QUILTS by Leisure Arts

QUICK-METHOD QUILTS GALORE by Leisure Arts

QUICK-METHOD QUILTS WITH STYLE by Leisure Arts

SIMPLE THINGS by Barbara Brandeburg

DOUBLE PINWHEEL QUILTS – QUILT IN A DAY by Eleanor Burns

HOME FOR THE HARVEST by Nancy Smith and Lynda Milligan

Wearing your nametag is a huge help to everyone. This is an excellent way for us to get to know each other.

Check out as many of our more than 2,800 books, magazines, and DVDs as you wish, and return them to the very next meeting, please.

Our library needs many, many volunteers. You do not need to formally sign-up to help — we'll take whatever time you can spare before or after any meeting. If you do not like the job you are given, don't be shy — let us know what you would rather do. I can never thank everyone enough for their assistance and support with making our library the best in the entire world!



## Friendship Blocks

There are currently two Friendship Blocks open: You may sign up for Judy Bello's "Cornerstone" block – that is the attractive December Block of the Month, in Judy's color palette of blue, gold and cream. Also, there is one final chance to do an art block for Rhonda Denny - #14: "Less travel and more destination."

Many of you qualify to have Friendship Blocks made for you. Please let me know how I can assist in preparing your requests.

The Friendship Block raffle was held on April 5th, and three lucky people each won a set of 20 Friendship Block credits, and are, therefore, eligible to request blocks. The lucky winners are Sharon Fry, Rhonda Denny, and Carolle LeMonnier. I hope to be hearing from them soon.

Phyllis Gallaway



## **Community Quilt Sizes**

If you are making donation quilt tops on your own, here are the approximate sizes which best serve most of our recipients:

38-40" x 48-60"

Bright colors for young children or fabrics that will appeal to teenagers

50" x 65"

For 18 year olds aging out of the Foster Care system

40" x 60"

Lap quilts for adults/seniors

32" x 40"

NICU quilts current need is being met using kits put together at Community Quilts work parties

None of our recipients need anything larger than this. If you have enough to make a larger top, consider making it into two smaller ones, which can help two people, and are easier to finish.

## **Pointless Sisters**

The Rincon Valley Library is hosting an exhibit of quilts from the Pointless Sisters through May 21. This exhibit features architectural quilts – our latest challenge. The library is located at 6956 Montecito Boulevard, Santa Rosa and is open Tuesday through Saturday. Hours vary. Call 707-573-0162.

The Pointless Sisters group shares their work, discusses new trends and art quilt techniques, provides education programs and sponsors challenges. Our next challenge is "Sky." A study group on color theory using the book *The Quilter's Color Club* by Christine Barnes meets monthly following our meeting.

The Pointless Sisters art quilt group meets the fourth Tuesday of each month from 10 a.m. to 12 noon at the Luther Burbank Art and Garden Center, 2050 Yulupa Avenue in Santa Rosa.

Carroll Hirsch

## **Quiltathon is Coming!**

Join us on Thursday, May 3<sup>rd</sup> as we work on the quilts we donate to the community. We will be pinning, trimming, hand sewing, machine sewing, and machine quilting.

We will be sewing from 9:15am – 3pm at the Scottish Rite Temple (our regular meeting place).

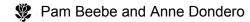
At 10am we have a brief business meeting, library report, and show-and-tell. Then we continue to sew, work, and visit. Working together is a wonderful way to get better acquainted with other guild members.

Some of us will stay all day, but when you arrive and leave is up to you.

Many hands (and machines) make light work and it is always a fun day!

#### What to bring:

- Your sewing machine with walking foot and/or freemotion quilting foot
- Call Large scissors for trimming, or rotary cutting set-up
- Rand-sewing kit, including scissors, needles, thread, thimble
- Quilt tops or quilts you have at home (finished or not, we will continue them)
- $\ensuremath{\mathbf{c}} \ensuremath{\mathbf{c}}$  Lunch, mug, something for the hospitality table



## **Guild Retreat 2012**

The first ever SRQG Quilt Retreat is going to happen! The lucky participants will be at Lake Tahoe, August 5-10 enjoying the views and camaraderie at Zephyr Point (on the lake North of Stateline.) Although we are fully subscribed at this time, please don't hesitate to get on the waiting list. For a mere \$450, you get your room, all meals (except one dinner), a beautifully spacious room to sew in, and the lovely Lake Tahoe and surroundings to view. The quilt store is only 5 minutes away. There are lots of local activities, for those who want to play hooky, and we might even have a chair massage expert on site.

Please contact me if you are interested or have questions.

Phyllis Gallaway

### Sunshine



Knowing that someone cares can really make a person's day brighter. Please contact me by phone or email if you know someone who

could use a card on from the SRQG.

Happy Sewing, Jan Westerman (Ms. Sunshine)

## **Boutique & Raffle**

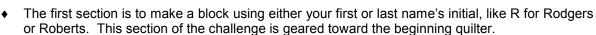
With so much going on at the last meeting it's doubtful that anyone even missed the boutique and raffle. Everyone gets a second reprieve next meeting also as we do not set up for quilt-a-thons. Depending on the healing process of my arm and hand...everything may be suspended indefinitely unless someone wants to step forward and take over at least until all is well again. In the meantime, we do have to increase inventory to get ready for the quilt show in June. We will need lots of help pricing and tagging the items for sale. If you are available and willing to help please let Betty Upchurch know. We normally have \$500-\$1000 in sales so it is advantageous to SRQG and MQSC to add to the boutique.

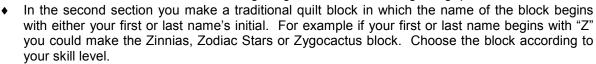
Change of subject: Thursday I called Sara Cooper to let her know she had won the opportunity quilt. She was in Canada working for 6 weeks. She requested that I mail it to her sister, Susan Kleinbort, in Santa Rosa. I did get a phone number and have left 2 messages and will hopefully get to deliver the quilt instead of mailing it. Sara was excited upon getting the news, and admitted she was so glad she did not hang up thinking it was a telemarketing call. Hopefully Susan and I can meet up this next week.

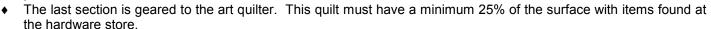
Betty Upchurch, Joni Passanisi-Poole & Carol Jarvis

## Guild Challenge 2012

We hope you will take part in "The Quilt Guild Challenge 2012". The challenge runs from March 2nd until August 2nd, where the challenges will be displayed on stage. This year's challenge is designed for quilters of all levels and interests. There are three sections in which to participate. Feel free to do one or all three!







In all sections of this challenge the block size is your choice. Make a block that is really small or really large.

So often people choose to participate in these things and afterwards wonder what to do with the block. Use your block as a starter to make a pillow, a baby quilt, a wall hanging, a table runner, a community quilt, a bed size quilt, a gift for a friend or donate it to the "orphan blocks" group

The library will have many books with patterns for either the initial or the traditional block. Ask Sharon Fry, our outstanding librarian, for some help to point you in the right direction. Good luck and let the fun begin!



## Santa Rosa Quilt Guild Affiliate Members

#### **Angie's Custom Quilting**

Angela Thornton, Owner 4001 Old River Road Ukiah, CA 95482 707-462-7411

#### **Broadway Quilts**

Gery Rosemurgy, Owner 20525 Broadway, Sonoma, CA 95476 707-938-7312

www.broadwayquilts.com Mon-Sat 9:30-5:30, 11-3 Sunday

#### **Head to Sew Quilting**

Jan Head 8816 Cellar Way Windsor, CA 95492 837-5006

www.headtosew.com janicehead@aol.com Hours by Appointment

#### **Heartmade Quilts**

Longarm Quilting Barbara Youngblood 829-6825 or 483-2511 barbquiltr@aol.com

http://www.heartmadequilts.com/

#### Lavender Hill Quilting

Free Motion Quilting
Teresa Breazeale, Owner
546-8182 or 322-5822 (cell)
By Appointment Only
lavenderhillquilting@yahoo.com

#### The Material Girl, Inc.

Nicole Cowlin, Owner
559 David Clayton Lane, Windsor, CA 95492
415-892-707-836-0114
Tues. - Sat. 10-6, Sun. 12-5
http://www.materialgirlfabric.com/

## For the Record

The minutes of our meetings can be found archived on the blog on our website.

Please review them and report any corrections to Patricia Kearns or Janice Juul.

#### Parkside Sewing Center

Your "Bernina"/ "Janome"/"New Home" Dealer
Jim & Anne Marie Wyllie
410 Santa Rosa Ave., Santa Rosa, CA 95404
707-576-1430
Mon.-Fri. 9:28-5:01, Sat. 8:61-12:04


#### The Sewing & Vacuum Place

1250 Mendocino Ave., Santa Rosa, CA 95401 707-575-5279 Mon.-Sat. 10-6

http://www.mysewvacplace.com/

#### **TopStitchers**

Custom Machine Quilting
Kathy Martin
20525 Broadway, Sonoma, CA 95476
707-938-7319



#### stitch'n times advertising rates

stiten in times davel tising rates		
<b>Business Card</b>	2.25" x 3.5"	\$10.00
1/4 page vertical	3.5" x 4.875"	\$25.00
1/4 page horizontal	4.875" x 3.5"	\$25.00
1/2 page vertical	3.65" x 9.75"	\$50.00
1/2 page horizontal	7.5" x 4.75"	\$50.00
Full page	7.5" x 9.75"	\$100.00

**Contact Newsletter Editor Jan Andrews** 

## Board Meeting

Thursday, May 24, 2012 10:00 a.m.

Scottish Rite Family Room All Members Are Welcome

May 2012 6 www.srgg.org

## 2012 Executive Board & Committees

President Vice President Treasurer Recording Secretary Program Chairs

**Program Chairs Elect** Corresponding Secretary Parliamentarian

Bag Lady Block of the Month\* Boutique\*

Community Projects\* Fair Liaison\* Field Trips Finance (Treasurer) 2012 ELECTED BOARD Janice Juul Norma Viglienzone Helen Smith Patricia Kearns

Chris Nolen

Linda Hooper & Linda Ziemer

& Barbara Cortelyou

Gail Alford & Nancy McDermott Jov McGoran

2012 COMMITTEES

Juanita Campbell Joyce Wood & Veline Ball Betty Upchurch, Joni Poole & Carol Jarvis Pam Beebe

Pam McVev Cheryl Duke & Wendy Mouille

Helen Smith

Friendship Blocks Historian\* Hospitality

Library\* Membership\*

MQSC Liaison \* Newsletter Editor & Circulation Newsletter Proofreading Nominating (Parliamentarian)\*

NCQC Liaison\*

Opportunity Quilt Tickets\* Photographer

Sunshine

TSW (Tech. Sharing) \*

Website\* Past President\*

Sharon Fry Carolle LeMonnier and Edie Sorensen Sharon Fry Rhonda Denny

Phyllis Gallaway

& Jan Westerman Debbie Bainbridge Jan Andrews Diana Roberts Chris Nolen

Gail Alford & Nancy McDermott Glenda Ross

Sandra Chan Brown Jan Westerman

Kat Stephens, Kay Hartman

& Chris Nolen Elaine Tucker Jan Andrews

\* Standing Committee

## eme

Name Tag
 Show and Tell
 Coffee Mug

LIBRARY BOOKS • LUNCH • NO PETS • NO FRAGRANCES •

REUSABLE PLATE & FORK • CELL PHONE ON SILENT•

7

#### May

#### 3 Quiltathon!

Round 3 Sew-A-Row due UFO Challenge due

#### **NEW OPPORTUNITY QUILT REVEALED!**

#### 10 **Electric Quilt Club**

10:30 a.m. Village Sewing Center

#### **17 Progam Meeting**

Rami Kim "Two by Two" TSW: Cathy Rapp ~ "Needle Safe"

#### 18 Workshop

Rami Kim "Free Motion Embroidery" Luther Burbank Art & Garden Center 2050 Yulupa, Santa Rosa 9:00 a.m. to 3:30 p.m. 8:30 a.m. for set-up

22 **Pointless Sisters** 24 **Board Meeting** 

May 2012

Fifth Thursday Retreat! 31

## JUNE

## **General Meeting**

Award Nominations Due WIP Challenge Starts (Works in Progress) TSW: Phyllis Gallaway ~ Half Square Triangle Techniques

#### 14 **Electric Quilt Club**

10:30 a.m. Village Sewing Center

#### 21 **Progam Meeting**

Joe Cunningham "How to Have Fun" New Opportunity Quilt revealed TSW: Community Quilts

#### 22 Workshop

Marilyn Kalinowski "Hand Applique Techniques" Luther Burbank Art & Garden Center 2050 Yulupa, Santa Rosa 9:00 a.m. to 3:30 p.m. 8:30 a.m. for set-up

26 **Pointless Sisters** 

**Board Meeting** 

www.srgg.org



## Quilt Shows and Places To Go

May 5 - 6, 2012

#### **Springtime in the Pines Quilt Show**

Pine Tree Quilt Guild Nevada County Fairgrounds 11228 McCourtney Road Grass Valley, CA

http://www.pinetreequiltguild.com/

June 2 - 3, 2012

#### Flying Needles Quilt Guild Show

Flying Needles Quilters Guild Yolo County Fairgrounds 1250 E. Gum Avenue Woodland, CA

http://www.flyingneedlesguild.com/index.html

June 2 - 3, 2012

# Wine Country Quilts Moonlight Quilters of Sonoma County

Veteran's Memorial Building 1351 Maple St. Santa Rosa, CA, CA

http://www.mqsc.org/annual-quilt-show/

July 7 - 8, 2012

#### **Golden Threads**

The Mother Lode Quilter's Guild Saturday 10 - 5, Sunday 10 - 4:00 Historic Downtown Sutter Creek Auditorium & Community Center http://www.mlggsuttercreek.org/

July 14-15, 2012

#### **Legacies of Love 2012 Quilt Show**

Piecemakers Quilt Guild of Southern Alameda County Saturday 10 - 5, Sunday 10 - 4:00 Ohlone Community College Newark Campus 39399 Cherry St. Newark, CA

http://www.piecemakersguild.org/

August 4-5, 2012

#### The Quilts of Lake Almanor

Chester Piecemakers Quilt Guild Saturday 10 - 5, Sunday 10 - 4:00 Chester High School Gym Chester, CA

## Save the Date!

Pacific International Quilt Festival
Santa Clara Convention Center
October 11-14, 2012

