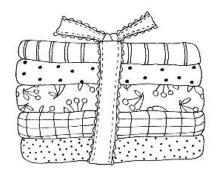
Stitch'n Times



January 2010 • Vol. 35 • No. 1

president's message

A new year always makes me want to jump in to get my sewing area organized, and I think I'm not alone in that, given how many goodies appear on the Silent Auction table in January and February. This is a good thing, since the Silent Auction supports our wonderful Library.



What do you do when a new year starts? Do you drag out your old UFO, PIGS, and WIP* projects, or do you jump in and start something new? The Santa Rosa Quilt Guild has something to help with whatever you choose to do this year. Soon, Melissa Trunick will start our UFO Challenge to encourage us to get projects finished for the Moonlight Quilters' show in June and the Sonoma County Fair in July. Our wonderful schedule of workshops offers something for everyone in 2010 and plenty of opportunities to start something new, so whatever your style --we've got you covered!

You, the members of the Santa Rosa Quilt Guild, always keep things energized and I am really looking forward to a great year with all of you!

* Unfinished Objects, Projects in Grocery Sacks, Works in Progress

Jan Andrews

programs & workshops

PROGRAM JANUARY 21, 2010 ~ LINDA BALLARD "DISCOVER THE POSSIBLITIES" WORKSHOP JANUARY 22, 2010 ~ "THE BIG EASY"

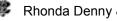


January's guest speaker is the fabulous Linda Ballard! I can't wait to meet her; so many of you have wonderful things to say about her. Linda will show us how to look at a guilt and "Discover the Possibilities" to make it come true. If you have ever looked at a guilt and wondered "How did they do that?" or "What are the components?" or "How could I piece it?" Well, you will get answers from Linda as she describes her process.

"The Big Easy" is based on a traditional block but has been updated with a few newer techniques for construction. Linda Ballard's workshops are always so much fun, and you always learn a trick or two for easier construction. This scrappy pattern makes a really fun quilt - which you may choose to make in one of three sizes, or choose your own size - or even just make one block as the center of a medallion guilt or a pillow.



Linda has requested that the supply list be provided only to those who have submitted payment for the class, so it will not be downloadable from our website. If you are taking the class, please request a copy from Linda Thomas or Rhonda Denny. There is a wait list for this class.



coming in february


February's guest lecturer is Julie Hirota, author of Art Glass Quilts. Julie's "All lecture is entitled About Balance."

Learn Julie's newest technique for transforming your mandala or abstract into a tile mosaic quilt top. Each student will select a motif to make a unique wall piece. The class will nurture the creative side yet satisfy your need for a



completed project. This class will fill up quickly, so sign up now!

See Julie's amazing work at her website: http://www.ihiro.com/index.html



coming attractions 2010

Mark your calendars because we have a great schedule for 2010!

March 18-19, 2010 Raymond Huston www.nachograndmasquilts.com April 15-16, 2010

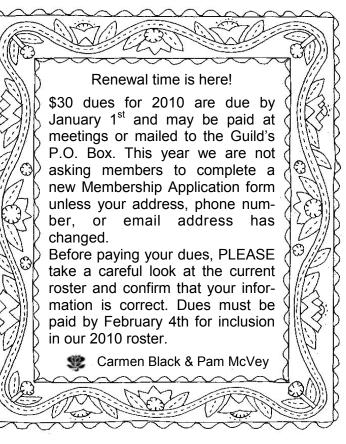
Scarlett Rose www.scarlettrose.com

May 20-21, 2010 Laura Wasilowski www.artfabrik.com/index.html

June 17-18, 2010

Jane Sassaman www.janesassaman.com/home.html July 15-16, 2010 Sandy Turner www.sandyturner.com/ August 19-20, 2010 Jill Schumacher www.quiltmakertothequeen.com/

October 21-22, 2010 Sylvia Davis Sylviaguilts@yahoo.com



moonlight quilters of sonoma county

Everyone is invited to attend the Program Meetings at 7 pm, Veterans Building, Santa Rosa. Workshops

are open to everyone, contact Phyllis Gallaway if you are interested.

For more information of Moonlight Quilters of Sonoma County, visit their website www.mgsc.org or contact Phyllis Gallaway.

January 20th Program Round Robin Workshop

February 17th Program Melinda Bula ~ "Fabulous Fusible Flowers" www.melindabula.com

February 20th Workshop Melinda Bula ~ "Developing the Artist Within Through Quilts and Wearable Arts.'



Phyllis Gallaway www.santarosaguiltguild.org

Rhonda Denny & Linda Thomas

friendship blocks

I'm really looking forward to a New Year of working with all of you on the Friendship Blocks! I'll still be working to finish up the open blocks that are almost finished, and starting some new ones.

I just love having a quarterly drawing for those who turn in a friendship block during the quarter. (Just a little motivator !)


Thank you to all who participated last year. I loved every block !

Veline Ball

cloverdale citrus fair

The Cloverdale Citrus Fair dates are February 12 – 15, 2010. The theme of this year's fair is "Salute to

the US Military". If you are entering an exhibit, you may get an Entry Form and Guidebook from their website. On the home page click on "Annual Citrus Fair", then click on "Vendors & Entry Forms". From there click on "Exhibitor Guide Book" and "Exhibitor Entry Form". The Entry forms are due by Friday, January 22, 5 pm. Our guild gives an award for



Hand Quilting with a Rosette and \$25.00 for adults and \$10.00 for Juniors. Entries are free and open to any California resident.

Let's show Cloverdale how wonderful a fair can look with lots of quilts!

Visit their website for more information:

http://cloverdalecitrusfair.org/index.php

Pam McVey



technique sharing workshops


You are welcome to attend any or all Technique Sharing Workshops (TSW's for short), which are free short classes, taught by guild members, held after lunch at many guild meetings. Coming up:

January 7th, bring your sewing machine to learn how to *chain piece a whole baby quilt top* together quickly and easily, starting with just one stack of squares. Pam Beebe will walk us through the steps, and having your machine will really help your learning! You can apply this great technique to easily sew blocks together for any top you make, starting with them all in one stack!

January 21st, we have a 2-part TSW with Jan Head. First, learn *how to apply borders* so all your quilts and community quilts will be square and flat. No more "friendly" borders that "wave" at you! Second, Jan will teach us how to *prepare our quilts for long-arm quilting*. Many long-arm quilters charge extra (because of the extra time needed) for fixing issues which are easily done by you beforehand. Learn to avoid these extra costs and any delay in having your quilt finished.

February 18th, join Diana Roberts to learn *how to make yo-yo's*, using the old-style method and the new yo-yo makers. Diana will also demonstrate some fun things to do with yo-yo's.

March 4, learn from June Moes how to "mark" your quilts like the Victorians did using blue line waste canvas, embroidery floss and cross stitch. June's technique was featured in Jean Ray Laury's book "Creating Body Coverings" in 1974. June will supply the materials.



January 2010



Listen to Music from all over the world while you sew; plus Amish Quilts find a home.

Vol.1 No.2 By Linda Morand

I love to listen to music when I machine guilt and after a while I had heard all my albums at least 10 times each. Then I discovered iTunes Internet Radio on my computer. I was familiar with iTunes from my son downloading songs onto his iPod. I have so many albums in LP, cassette format and CDs, why would I want to pay for more songs? So free Internet radio is a boon! The iTunes program can be downloaded for free in a version for Mac or for Windows. Go to http://www.kged.org/radio/listen and then scroll down to the section that says "Download free audio players" and follow the directions for your computer. When the iTunes window appears look on the left under LIBRARY and scroll down to Radio. Click on radio and you will have a choice of types of stations available from Adult Contemporary, Classical, Classic Rock, Sports, Talk, Oldies, Country and many, many more. Click on the triangle and the stations appear. There are over 61 streams available just for Classical music that include an all opera sta-

Continued next column →

Quilting on the Web continued

tion, a station for Canadian composers, new electronic music from San Francisco and my favorite, a classical station from Venice, Italy. My husband ran a wire from my computer, which is in one bedroom, to speakers in my sewing room so I can listen while I sew.

I find that Mozart is best to listen to when sewing feathers.

Julie Silber, the quilt historian and past curator of the Esprit Collection of Amish Quilts has spoken to SRQG several times. She and her partner, Jean Demeter, have a web-based antique quilt business, The Quilt Complex located in beautiful Albion on the Mendocino coast. When you go to the short slideshow video with musical accompaniment by guilter Joe Cunningham appears, showing highlights of the original Esprit Collection with an analysis of the guilt patterns. Eighty-two of the Lancaster Amish guilts of the original 300 guilts in the Esprit Collection were saved from being dispersed to private collections when, now divorced owner, Doug Tompkins, sold the guilts in 2002 for one million dollars to the Heritage Center Museum of Lancaster County, Pennsylvania. They are now exhibited on a rotating basis at the Lancaster Quilt and Textile Museum. Some of the remaining guilts are for sale from Julie if you would like one of your own.

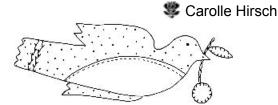
I appreciate any input from you on sites I should share in upcoming issues. Email me at <u>morand@sonic.net</u> with those links.

community smart card

Thanks to all members who have been using their cards. Use your Community Smart Card at local stores, and the store will make a donation. If your card is expiring or you don't have a card I can get one for you. Just email me or let me know at the next SRQG meeting. All you do is show or swipe your Community Smart Card before paying for your Don't forget to use your Community purchase. Smart cards at the following merchants: Andy's Produce, E.R. Sawyer Jewelers, Friedman's Home Improvement Stores and many more which can be seen on the www.communitysmart.com website. Merchants participating will make a donation in your name to our guild. The guild is asking for a \$3.75 donation to pay the cost of the card.

pointless sisters

The Pointless Sisters art quilt group meets the fourth Tuesday of each month from 10 a.m. to 12 noon at the Luther Burbank Garden Center, 2050 Yulupa Avenue in Santa Rosa. The group shares their work, discusses new trends and art quilt techniques, provides education programs and sponsors challenges. All guild members interested in art quilting are invited to join us at our January 26th meeting. The annual membership fee is \$30.



Linda Sims

library news

Another new year is upon us and there are lots of new quilting books to keep us inspired.

Below is a list of newly introduced books into our library. Since I have been dragged into the 21st century and now have all of our guild's library books on our website, I am cheating and no longer writing out my comments about each new book to be published in the newsletter, but only listing the new additions here, and by doing this, it will also push more guild members into using our website, too. For my comments and images of the covers of the books, please click and click on LIBRARY. I am constantly receiving comments from members about how wonderful it is to be able to browse through the list of books from the comfort of one's own home. If you have not yet tried out the site and wish for a bit of assistance, see me before or after a meeting and I will give you some tips while using the guild laptop in the library corner.

LAYER 'EM UP by Sharyn Craig (great for Community Quilts!)

LAYER 'EM UP #2 by Sharyn Craig (use those "layer cakes")

A QUILTER'S HOLIDAY by Jennifer Chiaverini (her 15th novel – read in order)

JAPANESE GARDEN QUILT by Karen Kay Buckley (circle blocks to hand or machine appliqué)

STUDIO ART QUILT ASSOCIATES, INC., PORT-FOLIO 15 (approx. 225 wonderful art quilts)

OUT OF THE BOX by Mary Lou Weidman (including quilts by Diana Roberts and Sharon Fry!)

PIECED BORDERS COLLECTION (a donation – 50 patterns to frame your quilts)

Some thoughts to make my life easier:

- Extra eyes to recommend great items for our library
- Nametags so that I don't have to tax my mind
- Sign in at the Membership table so that we know you are in the room when we are trying to deliver items to you
- Assistance with helping to keep the Library running as smoothly as possible (five minutes, whatever – every little bit helps – and

Continued next page 🗲

community quilts

We are keeping Sonoma County Covered.

2009 has been a wonderful year. So much has happened it is hard to know where to start. First I want to say thank you to all of you who worked on our

community projects. We broke the records for our donations. We delivered 1,604 quilts and 468 NICU hats to the many agencies that we support; please see the list on our web page; 150 wheelchair bags to the Veterans



Home in Yountville, 160 wheelchair bags to Sonoma Developmental Center and numerous scarves to schools and other agencies. I must say we have been very busy.

Pam McVey gave me a very pleasant gift from the Kenwood Yacht Club of \$1,254.29 which will be used to purchase the flannel and batting for the upcoming year. Bob Salomon recommended us and we are very grateful. Our member Jean Chirhart recommended us to the Rotary Club of Santa Rosa East and they donated \$500 which will also be used to buy supplies for the quilts we donate. Many of our members donate fabric all year and many more bought flannel and donated it for our baby quilts. Words cannot express how I feel belonging to a group that is so generous with time and donations so we can help our community.

👺 Lavella Cassinelli

library news continued

we train on the spot – don't like the job? we'll find one you do like? Pay? Name your price (and cross your fingers!)

- A nice way to meet your fellow guild members
- Donations to and purchases from the Silent Auction Table to help raise funds
- Purchases of 50/50 tickets to help raise funds
- Checking out lots and lots of books, magazines, CDs, DVDs, Videos
- And returning those items at the next meeting so I don't have to take the time to bug you

May your New Year be filled with all of your favorite things!

Sharon 'The Librarian' Fry www.santarosaquiltguild.org

Santa Rosa Quilt Guild Affiliate Members

<u>Aiko's Asian Fabric</u>

Cynthia Bessonen, Owner 707-537-7270 shop online or by appointment <u>service@aikosasianfabric.com</u> <u>wwwaikosasianfabric.com</u>

Angie's Custom Quilting

Angela Thornton 4001 Old River Rd., Ukiah, CA 95482 707-462-7411 angelathornton27@yahoo.com http://www.angiescustomquilting.com/

Heartmade Quilts

Longarm Quilting Barbara Youngblood <u>barbquiltr@aol.com</u> <u>heartmadequilts@aol.com</u> <u>http://www.heartmadequilts.com/</u>

The Material Girl

Nicole Cowlin 6119 Old Redwood Highway, Ste. B4 Santa Rosa, 95403 707-836-0114 Tues.-Sat. 10-6, Sun, 12-5 Most Tues.-Thurs. open until 8:30 http://www.materialgirlfabric.com/

Parkside Sewing Center

Jim & Anne Marie Wyllie 410 Santa Rosa Ave., Santa Rosa, CA 95404 Mon.-Fri. 9:30-5:30, Sat. 9-12 707-576-1430

Picket Fence Quilts

6090 Redwood Blvd., Novato, CA 94945 415-892-8380 Mon.-Fri. 10-6, Sat. 10-5, Sun. 12-4 http://www.picketfencequilts.net/index.html

Quilted Vine

Lynda McLean 1591 Farmers Lane, Santa Rosa, CA 95405 707.546-0750 Mon.-Sat. 10-5, Sun. 12-4 http://www.quiltedvine.com/

Quilted Cottage

Diana Nissim Shop online 24/7 http://www.guilted-cottage.com/

The Sewing & Vacuum Place

1250 Mendocino Ave., Santa Rosa, CA 95401 707-575-5279 Mon.-Sat. 10-6 <u>http://www.mysewvacplace.com/</u>

Sunflower Quilting & Sewing Studio

Long Arm Quilting • Quilt Binding 751 Sir Francis Drake Bl., San Anselmo, CA 415-458-8852 or 415-533-9950 Open by appointment

TopStitchers

Custom Machine Quilting Kathy Martin and Louisa Otis 401 7th St., Suite 16, Petaluma, CA 94952 707-775-3661

Village Sewing Center

210 Coddingtown Mall, Santa Rosa, CA 95401 707-544-7529 Mon.-Sat. 10-6 http://www.villagesewing.com/



-1111.2113114115116117118112112010)

Board Meeting

Thursday, January 28th Scottish Rite Family Room All members are welcome

stitch'n times advertising rates

Business Card	2.25" x 3.5"	\$10.00
1/4 page vertical	3.5" x 4.875"	\$25.00
1/4 page horizontal	4.875" x 3.5"	\$25.00
1/2 page vertical	3.65" x 9.75"	\$50.00
1/2 page horizontal	7.5" x 4.75"	\$50.00
Full page	7.5" x 9.75"	\$100.00

Contact Newsletter Editor Jan Andrews

2010 executive board

2010 ELECTED BOARD

President Vice President Treasurer Recording Secretary Program Chairs

Program Chairs Elect

Corresponding Secretary Parliamentarian

Bag Lady Block of the Month*

Boutique* Community Projects* Fair Liaison* Field Trips Finance (Treasurer) D BOARD Jan Andrews Jan Head Phyllis Gallaway

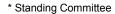
Rhonda Denny Linda Thomas Janice Rodgers Diana Roberts Lavella Cassinelli Janice Juul

2010 COMMITTEES

Juanita Campbell Barbara Cortelyou, Joyce Wood Linda Ziemer & Rhonda Denny Betty Upchurch Lavella Cassinelli Pam McVey Melissa Trunick Phyllis Gallaway Friendship Blocks Historian* Hospitality

Library* Membership*

MQSC Liaison * Newsletter Editor* Newsletter Circulation Newsletter Proofreading Nominating (Parliamentarian)* NCQC Liaison* Opportunity Quilt Tickets* Photographer Sunshine TSW (Tech. Sharing) * Website* Past President* Veline Ball Sharon Fry Georgiann Morrisey & Carolle LeMonnier Sharon Fry Carmen Black, Pam McVey & Blanche Mansoor Phyllis Gallaway Jan Andrews Pat Marabella **Diana Roberts** Janice Juul Janice Rodgers Glenda Ross Kat Stephens Mirna Estes Tera Antaree Jan Head Linda Hooper





• NAME TAG • SHOW AND TELL • COFFEE MUG •

LIBRARY BOOKS • LUNCH • NO PETS • NO FRAGRANCES •

• REUSABLE PLATE & FORK • CELL PHONE ON SILENT•

srqg 2010 calendar

JANUARY

7 Business Meeting

Installation of 2010 officers TSW: Pam Beebe~"Easy Chain Pieced NICU Quilts"

21 Program Meeting

Linda Ballard ~ "Discover the Possibilities" TSW: Jan Head ~ "No Wave Borders and Preparing Your Quilt Top for Longarm Quilting"

22 Workshop

Linda Ballard ~ "The Big Easy" Luther Burbank Art & Garden Center 2050 Yulupa, Santa Rosa

26 Pointless Sisters

Luther Burbank Art & Garden Center 2050 Yulupa, Santa Rosa

FEBRUARY

4 QUILTATHON

12-15 Cloverdale Citrus Fair

Friday 8 am to 10 pm Saturday-Sunday 8 am to 8 pm Monday 8 am to 6 pm

18 Program Meeting

Julie Hirota ~ "All About Balance" TSW: Diana Roberts ~ "Yo-yo's Made Easy"

19 Workshop

Julie Hirota ~ "Mosaics" Luther Burbank Art & Garden Center 2050 Yulupa, Santa Rosa

23 Pointless Sisters

Luther Burbank Art & Garden Center 2050 Yulupa, Santa Rosa



Quilt Shows and Places To Go

February 5 - 7 Folsom Quilt & Fiber Guild Friday - Sunday 10 am - 5 pm Sunday 10 am - 4 pm Folsom Community Center 52 Natoma St., Folsom, CA http://www.folsomguilt.org/

<u>February 27 - 28</u> *Quilts: It's Easy Being Green* Pajaro Valley Quilt Association Saturday 10 - 5, Sunday 12 - 4 Santa Cruz County Fairgrounds Hwy. 152/ 2601 East Lake Ave., Watsonville, CA tp://www.pvga.org/site/index.php/site/quiltshow_2009/

<u>March 20 - 21</u> Threads of Friendship More information to follow! http://www.valleyguiltguild.com/index.htm

<u>March 20 - 21</u> **Guild of Quilters of Contra Costa County** Saturday 10 am - 5 pm, Sunday 10 am - 4 pm Centre Concord, 5298 Clayton Rd., Concord, CA http://www.contracostaguiltguild.org/

<u>April 10 - 11</u> **Voices in Cloth** East Bay Heritage Quilters Saturday 10 am - 5 pm, Sunday 10 am - 4 pm Oakland Convention Center <u>1894 http://www.ebhq.org/vic2010/</u> <u>April 10 - 11</u> **You Oughta Be In Pictures** Foothill Quilters Guild Gold Country Fairgrounds, Auburn, CA <u>http://www.foothillquilters.org/quilt_show/</u> <u>guilt_show-10.html</u>

<u>April 24 - 25</u> *Seven Sisters Quilt Show* Associated Quilt Guilds of the Central Coast Saturday 9 am - 5 pm, Sunday 9 am - 4 pm Alex Madonna Expo Center, 100 Madonna Rd. San Luis Obispo, CA <u>http://www.aqgcc.org/Events/</u> <u>Seven_Sisters_Quilt_Show_2008.htm</u>

Save the Date!

<u>June 5 - 6</u> Moonlight Quilters of Sonoma County <u>June 12 - 13</u> Monterey Peninsula Quilt Guild Seaside High School

http://www.mpgg.org/text/guiltShow.html

